

FOLD LINE

ASSESSMENT TOOLS

ASSESSMENT TOOLS

Recommended tools for measuring responsive behaviours appear on each specific behaviour card. While they are considered the most appropriate scales for assessing behaviours, clinicians must also determine:

- when to administer an assessment tool
- who is qualified to administer it
- · who is qualified to interpret the score
- · what to do with the results

Does your health service or facility have guidelines on the use and interpretation of particular assessments and recommended actions to take based on the outcomes?

Notes on scoring, interpretation and actions are typically included with the scale (See the Dementia KT Hub - dementiakt.com.au/doms/).

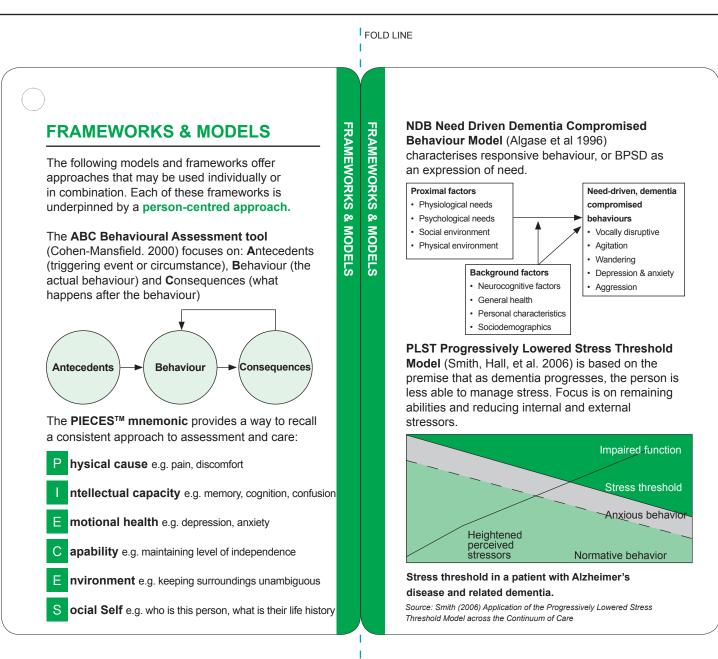
Each individual situation requires consideration of the many factors contributing to the current status of the person being assessed. The use of a framework will help ensure a comprehensive approach. See the **Frameworks & Models** card.

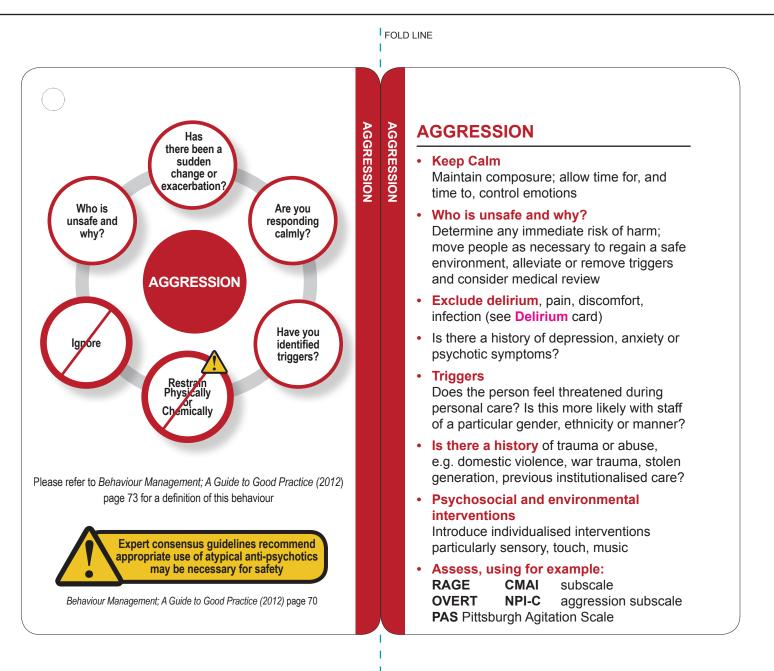
Screen for delirium when there is a sudden, new or fluctuating change in behaviour, physical function or cognition. See the **Delirium** card. The following recommended measures are freely available online. Most* are available from: <u>www.dementiakt.com.au/doms/</u>

AES	Apathy Evaluation Scale*
AI	Apathy Inventory
BEHAV- AD	Behavioural Pathology in Alzheimer's Disease *
CMAI	Cohen Mansfield Agitation Inventory – specific subscales*
CSDD	Cornell Scale for Depression*
EAT	EHE Environmental Assessment Tool
GDS	Geriatric Depression Scale*
IQAD	Informant Scale for Anxiety in Dementia
NPI/ NPI-C	Neuropsychiatric Inventory/-Clinician - specific subscales*
OVERT	Overt Aggression Scale
PAS	Pittsburgh Agitation Scale*
RAGE	Rating Scale for Aggressive Behaviour in the Elderly*
RAID	Rating Anxiety in Dementia Scale*
RAWS	Revised Algase Wandering Scale
SBMI	Screaming Behavioural Mapping Instrument
VBS	Verbal Behaviour Scale
Delirium Assessment: CAM Confusion Assessment Method – and variants* 4AT Rapid assessment test for delirium DRS Delirium Rating Scale*	

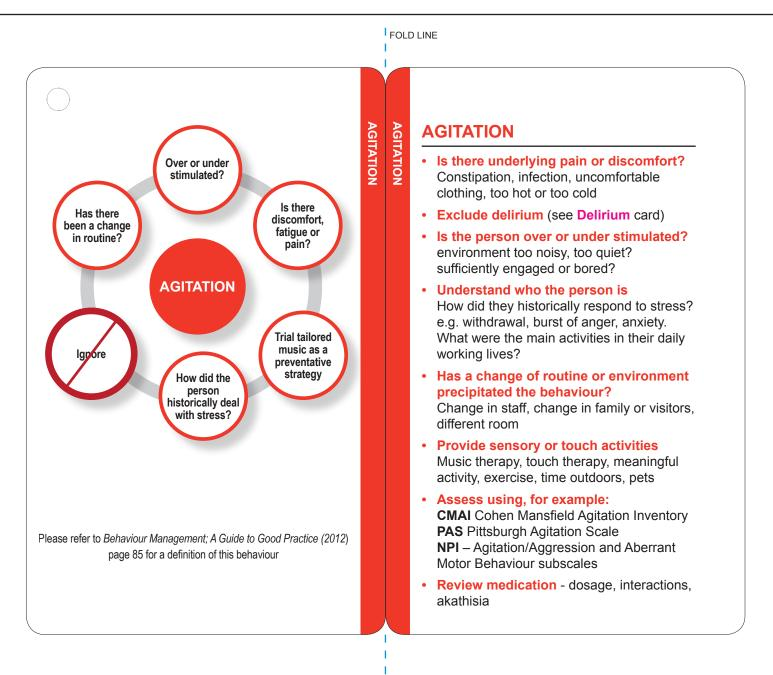
Pain Assessment:

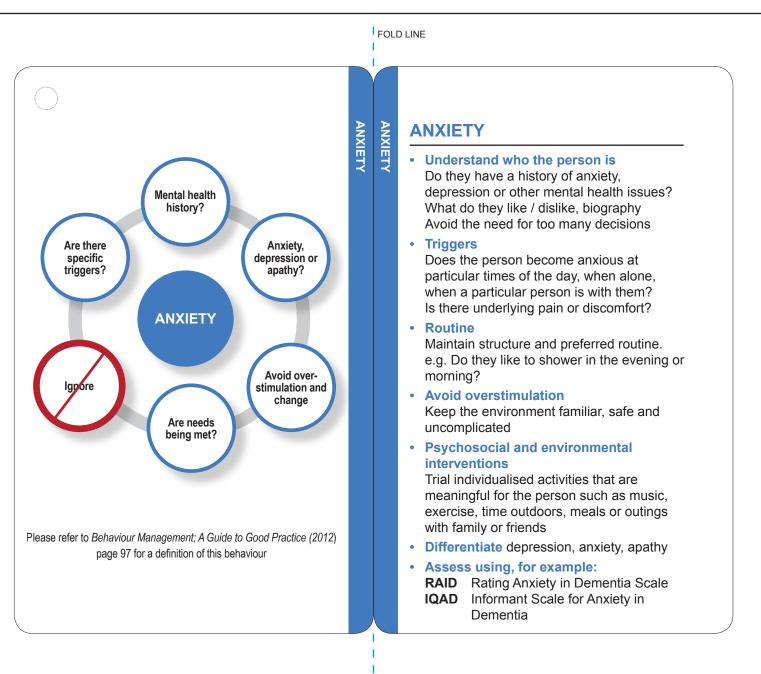
Abbey / PAINAD / PACSLAC II / DOLOPLUS-2

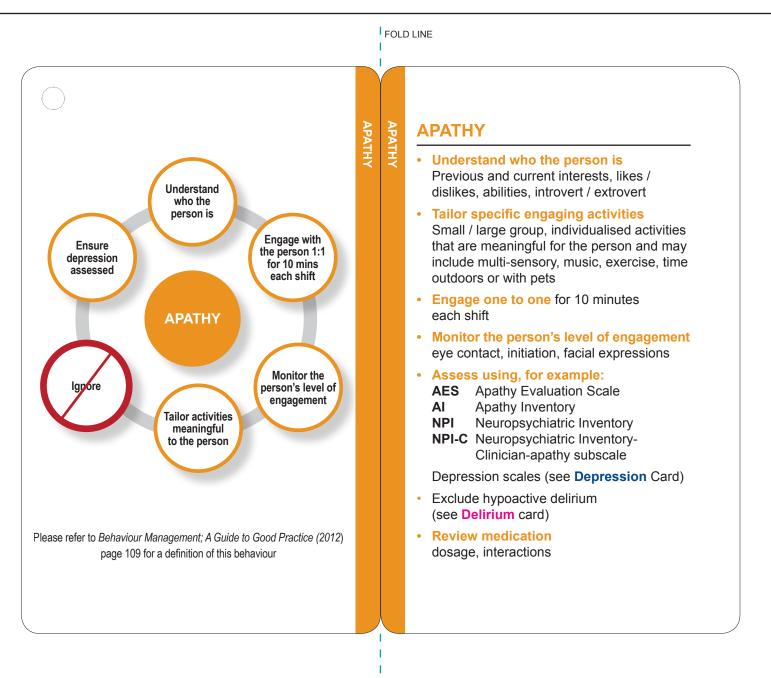


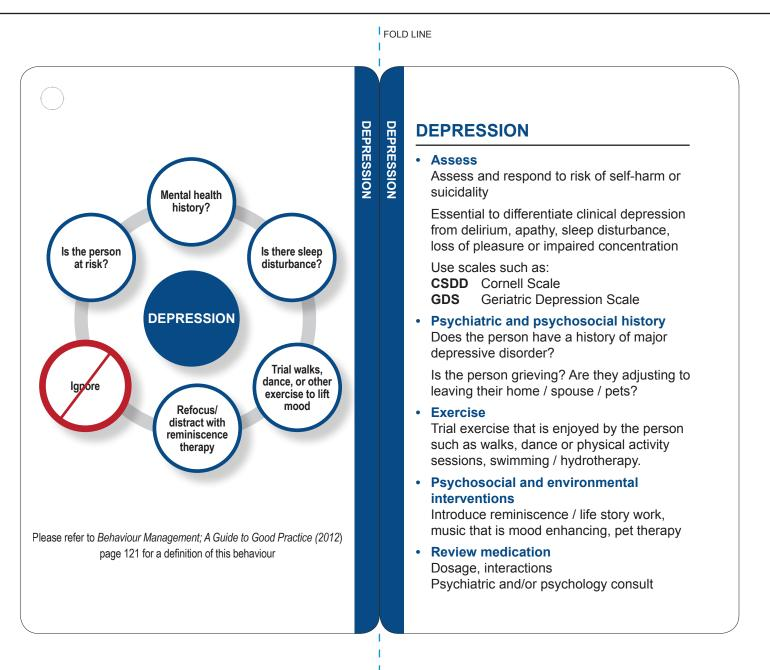


page 4/15

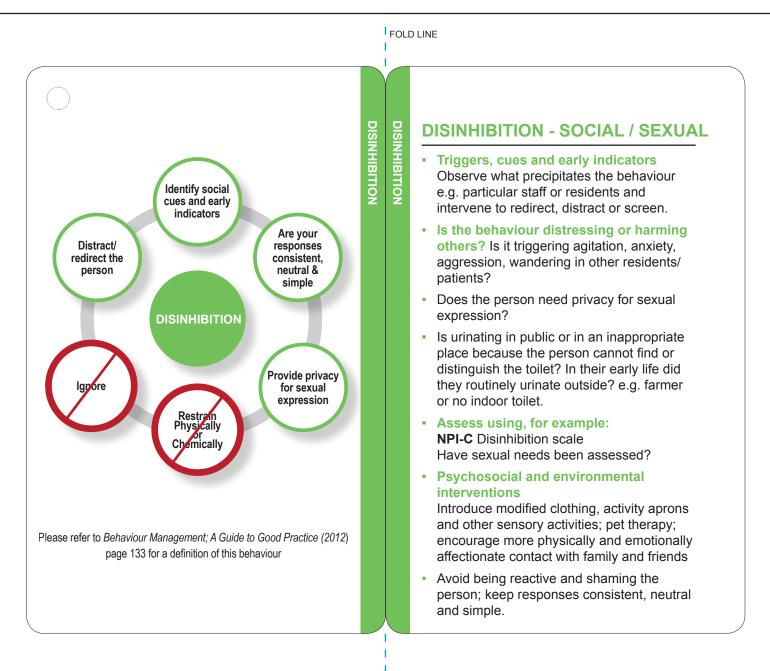


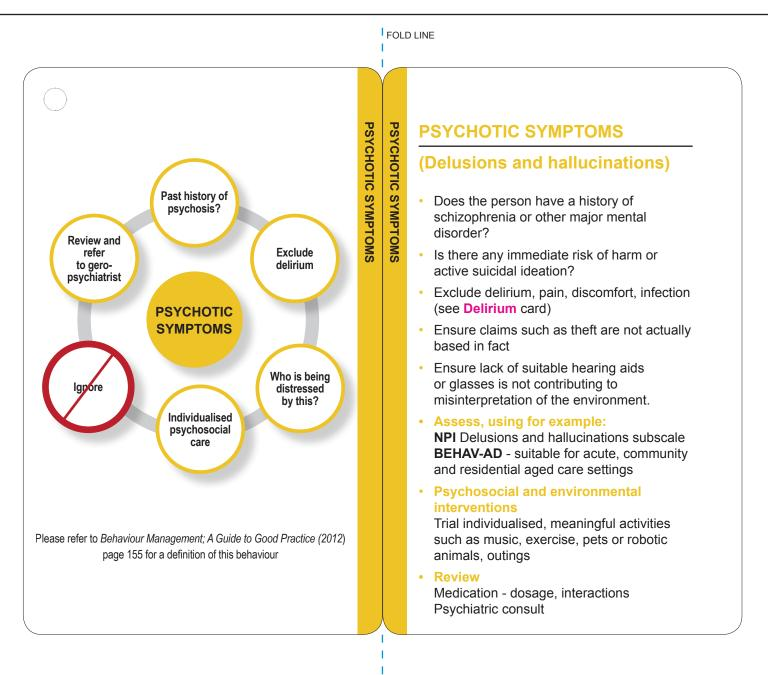


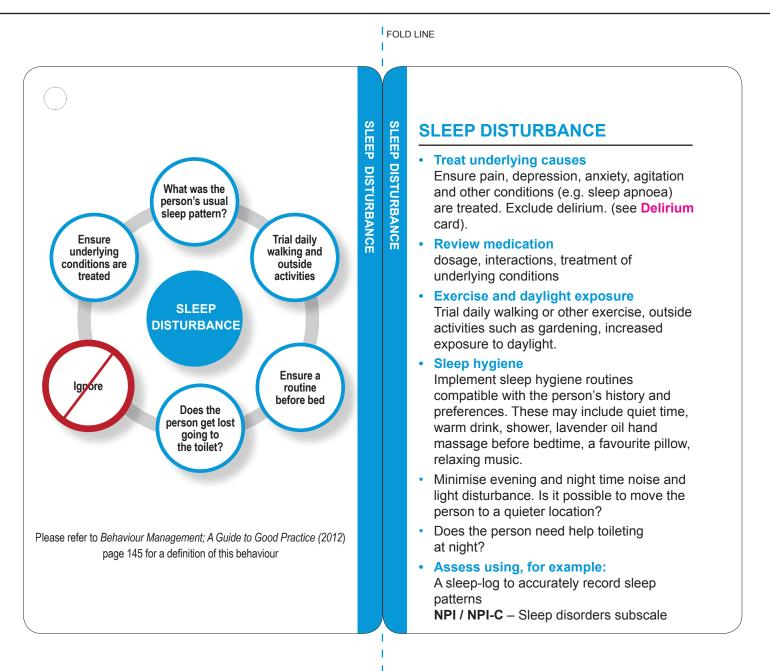


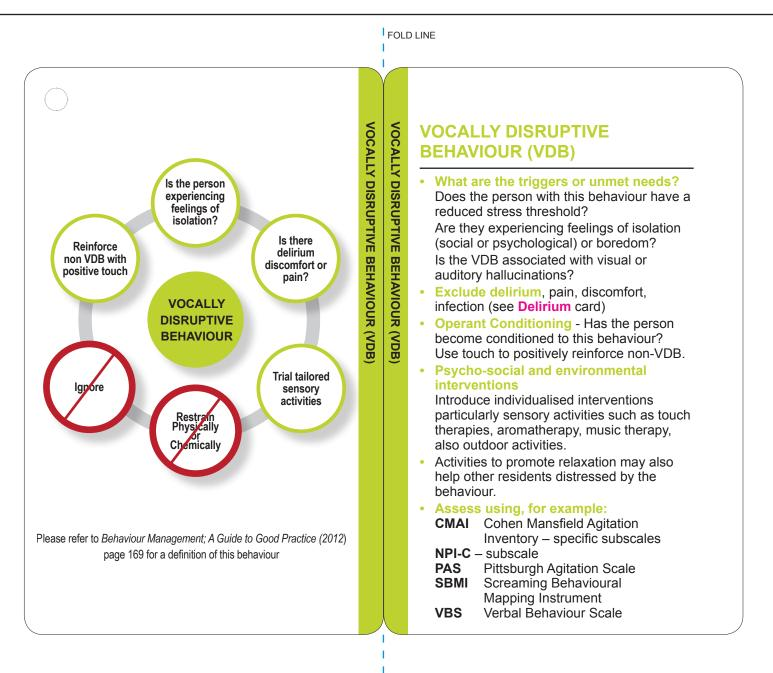


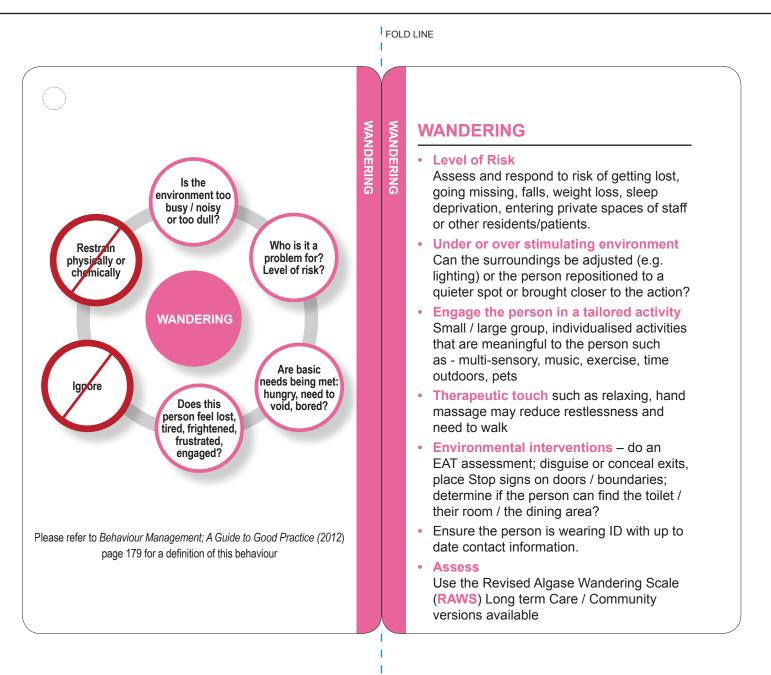
page 8/15

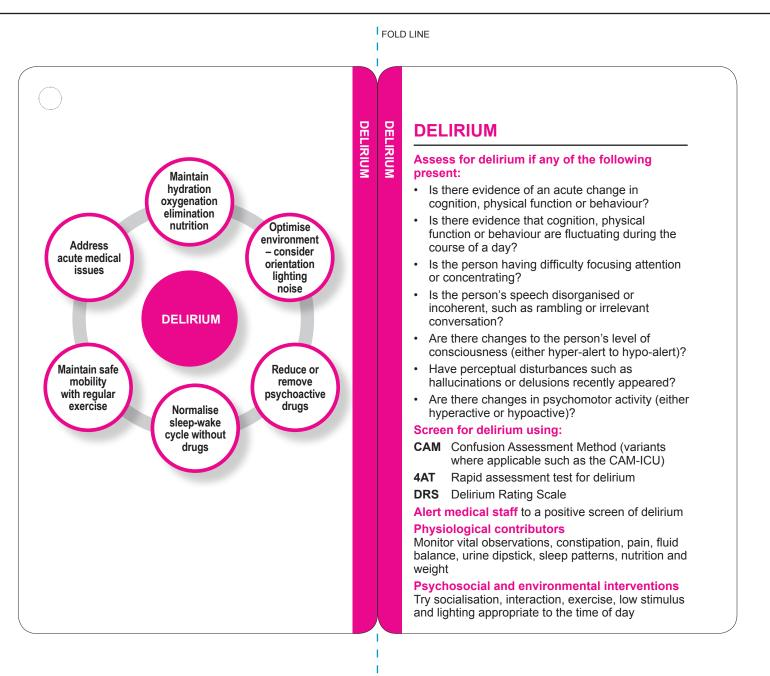












FOLD LINE **ASSESSMENT TOOLS** FRAMEWORKS AND MODELS REFERENCES AGGRESSION These cards are based on the following resources: **AGITATION** Behaviour Management; A Guide to Good Practice - Managing Behavioural and Psychological ANXIETY Symptoms of Dementia (2012) Dementia Collaborative Research Centre - Assessment and **APATHY** Better Care (DCRC-ABC), UNSW. Available at: www.dementiaresearch.org.au/bpsdguide.html DEPRESSION Introduction to Assessment and Management DISINHIBITION of Behavioural and Psychological Symptoms of Dementia for Novice Clinicians Guide (2013) **PSYCHOTIC SYMPTOMS** Dementia Training Study Centres Available at: www.dementiaresearch.org.au/bpsdguide.html SLEEP DISTURBANCE Frameworks and Models references: **VOCALLY DISRUPTIVE BEHAVIOUR** Cohen-Mansfield J. (2000) Theoretical frameworks for Behavioural Problems in Dementia. WANDERING Alzheimer's Care Quarterly, Fall DELIRIUM Algase D., Beck C., Kolanowski A., Whall A., Berent S., Richards K. & Beattie E. (1996) REFERENCES Need-driven dementia compromised behavior: An alternative view of disruptive behavior. American Journal of Alzheimer's Disease, 11(6), 10-19. Dementia P.I.E.C.E.S.[™] accessed 18/12/2014 http://u-first. Training ca/u-first-curriculum/about-p-i-e-c-e-s/ Australia Smith M., Hall G. R., Gerdner L. & Buckwalter K. C. (2006) Application of the Progressively Lowered Stress Threshold Model across the Continuum of care. Nursing Clinics of North America, 41,57-81 www.dta.com.au